



Data sheet

Cri/oFlex® 2

Tackle your cryogenic cabling challenge!

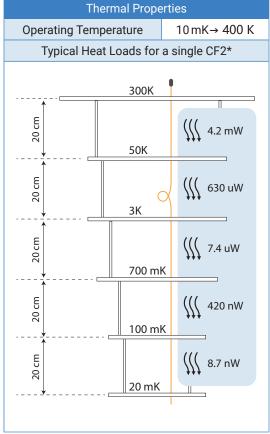
Cri/oFlex® cabling combines the robustness and compatibility of standard SMA and SMP connectors with the versatility of a in-house developed transmission line platform on flexible substrates. Cri/oFlex® is specifically designed for cryogenic environments where thermal load, microwave performance, small form factor and phase stability are critical. Cri/oFlex® comes as a standardized cable setup (CF2) as described below, but can be highly customized upon request. Cri/oFlex® CF2 products are ideally suited for very compact and densely packed cryogenic environments. Providing very sturdy cables that can be bent countless times, Cri/oFlex® solves your cryogenic cabling challenges!

General Properties	
Connector	
Connector Type	SMA, SMP, Mini-SMP (all male)
Connector Configuration	Straight and Right-angle
Connector Material	Goldplated Brass, PEEK
Housing	Stycast 2850
Flex	
Length	200 to 1000 mm
Width	2 mm
Thickness	0.3 mm
Materials	Polyimide & Silver (Ag)
Transmission-line type	Stripline
Min. Bending Radius	1 mm
Required Length for Longitudinal Rotation	5 cm / 180° rotation

Electrical Properties	
Impedance	Designed for 50 Ω
Operating Frequency	DC to 26 GHz (dependent on connector type)
Signal Isolation (Crosstalk)	< -60 dB, flex to flex, for connector data contact us

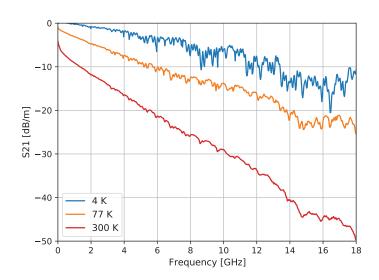
Features

- Extremely flexible
- Excellent phase stability
- · Small form factor
- Countless bending and straightening cycles
- Resilient against thermal cycling
- Low thermal load



*Multi-channel (CF3) significantly reduces heat load per channel

Cri/oFlex® 2



Microwave Properties

The figure above shows the roll-off (S21) of a typical DC-18 GHz bandwidth flex cable. Depending on connector type the overall attenuation may vary slightly. Reflection (S11) data is available upon request.

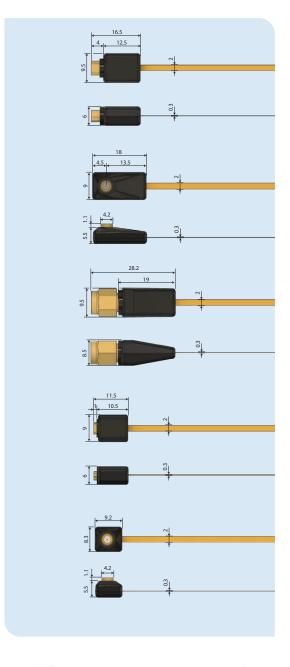
Non-Magnetic

For customers with stringent demands on non-magnetic components in their setups we offer specialized non-magnetic products. The standard Cri/oFlex® products can, in most cases, already be considered low-magnetic and sufficient for most applications involving magnetic fields. For all materials used in our products please consult the respective datasheets, in case of the non-magnetic options, the goldplated brass is replaced for goldplated beryllium copper.

Connectors

In the table below we show the available connector options and corresponding frequency bandwidths; \checkmark readily available, \times under development.

Cri/oFlex® cables can be configured with different connectors at each end.





Email: sales@delft-circuits.com | Website: <u>www.delft-circuits.com</u>

Delft Circuits B.V. | Address: Lorentzweg 1, 2628CJ Delft, The Netherlands | Phone: +31 15 301 0607