

# **Technical Data Sheet**

# IsoSol-S100<sup>®</sup> Polymer-Wrapped Nanotubes

Ultra High-Purity Semiconducting SWNTs





東 京 本 社 〒160-0014 東京都新宿区内藤町1番地内藤町ビルディング TEL:03-3356-1064 大阪支店 〒532-0011 大阪市淀川区西中島7-7-2 新大阪ビル西館 TEL:06-6305-2064 名古屋営業所 〒450-0002 名古屋市中村区名駅2-37-21 東海ソフトビル TEL:052-569-6064 E-mail:info@optoscience.com

### **Product Summary**

The use of specialized patent-pending dialkyl homopolymers developed by the National Research Council of Canada within the Printable Electronics Consortium, has enabled us to disperse and extract single-walled carbon nanotubes to the highest levels of semiconducting enrichment and purity to date: IsoSol-S100. The starting materials are the purified and highly-scalable RF-plasma grown carbon nanotubes supplied by Raymor Nanotech<sup>1</sup>.

UV-Vis-NIR spectrophotometric assessment of purity<sup>2</sup> indicate that this material has semiconducting purities at or greater than 99.9% with the metrics of Itkis Ratio<sup>3</sup> and Phi Values<sup>4</sup> exceeding 0.5 and 0.4, respectively.

The highly graphitized starting material and low sonication intensity utilized for the extraction technique minimizes damage to the nanotubes, allowing the material to exhibit high crystallinity and longer average lengths of  $1\mu m$ , not previously seen when utilizing DGU<sup>5</sup> or Chromatography-based<sup>6</sup> separation methods.

Additionally, the material is processed in organic solvent and the polymer/nanotube ratio can be adjusted to less than a factor of four with nanotube concentrations 10x higher than our aqueous dispersions. The solutions also display stabilities of greater than six months. These properties promote great nanotube deposition and adhesion for device creation.

Experimentally, thin film transistors, prepared on SiO<sub>2</sub>/Si substrates<sup>7</sup> have led to average mobilities exceeding  $27 \text{ cm}^2$ /(Vs) and On/Off ratios of  $1.8 \times 10^6$  and is perfectly-suited for commercial ink jet and aerosol jet printing.

#### 3765 La Verendrye, Boisbriand, QC J7H 1R8, CANADA 866-650-0482 sales@nanointegris.com

<sup>1.</sup>K. S. Kim, A. Moradian, J. Mostaghimi, Y. Alinejad, A. Shahverdi, B. Simard and G. Soucy, *Nano Research*, 2009, 2, 800.

<sup>2.</sup> M. Ouyang , J. Huang , and C.M. Lieber, Acc. Chem. Res. , 2002, 35 (12), 1018-1025.

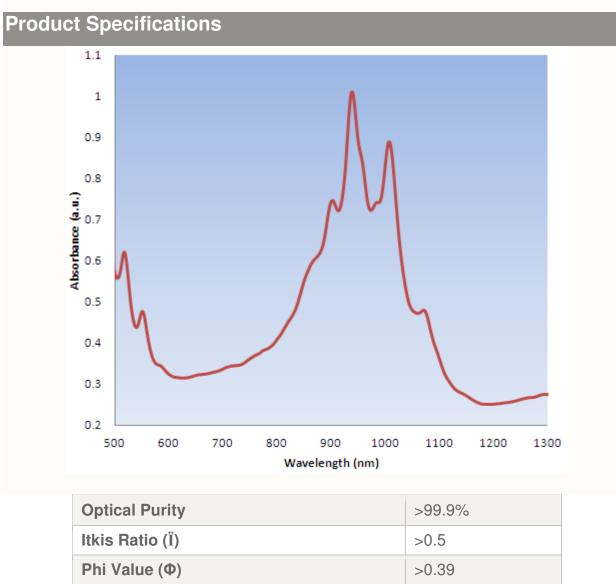
<sup>3.</sup> J. Chen, A.M. Rao, S. Lyuksyutov, M.E. Itkis, M.A. Hamon, H. Hu, R.W. Cohn, P.C. Eklund, D.T. Colbert, R.E. Smalley, and R.C. Haddon, J. Phys. Chem. B, 2001, 105 (13), 2525–2528.

<sup>4.</sup> K.S. Mistry, B.A. Larsen, and J.L. Blackburn, ACS Nano, 2013, 7, 2231-2239.

<sup>5.</sup> M.S. Arnold, A.A. Green, J.F. Hulvat, S.I. Stupp, and M.C. Hersam, *Nat. Nanotechnol.*, 2008, 3, 387, 394.


<sup>6.</sup> M. Zheng and E.D. Semke, *J. Am. Chem. Soc.*, 2007, 129, 6084-6085.

<sup>7.</sup> J. Ding, Z. Li, J. Lefebvre, F. Cheng, G. Dubey, S. Zou, P. Finnie, A. Hrdina, L. Scoles, G.P. Lopinski, C. T. Kingston, B. Simard, and P.R.L. Malenfant, *Nanoscale*, 2014, 6, 2328-2339.



Phi Value (Φ)	>0.39
Nanotube Concentration	>0.01mg/mL
Surfactant : Nanotube Concentration	<4
Standard Solvent Media	Toluene
Shelf Life	6-9 months

## SEM and AFM



Images used by permission of H. Chen: Nanotechnology Research Laboratory, Department of Electrical Engineering, University of Southern California.

3765 La Verendrye, Boisbriand, QC J7H 1R8, CANADA 866-650-0482 sales@nanointegris.com

## SEM and AFM

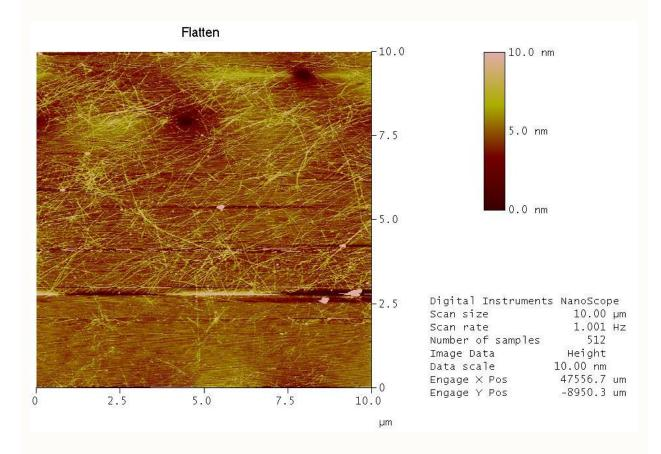


Image used by permission of H. Chen: Nanotechnology Research Laboratory, Department of Electrical Engineering, University of Southern California.

Diameter Range	1.2 - 1.4nm
Mean Length	1 µm

### Raman

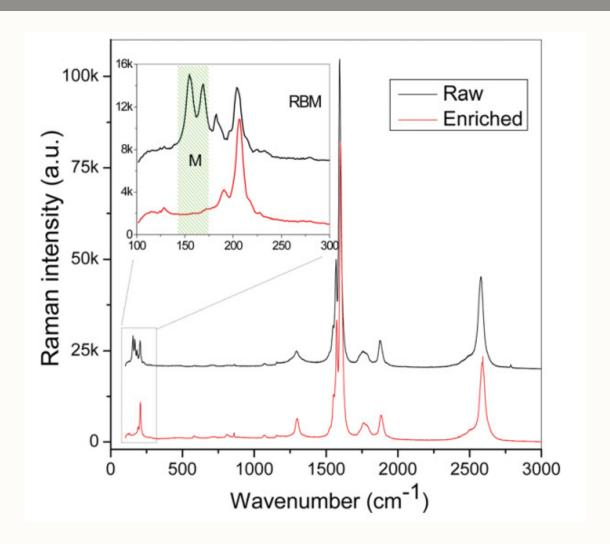


Image used by permission of P. Malenfant: Security and Disruptive Technologies Portfolio, National Research Council Canada.

The Radical Breath Mode (RBM) of the spectra excited at 785nm shows that the IsoSol-S100 material has a nearly flat baseline in the metallic region from 145 to 175 cm<sup>-1</sup>, indicative of a high semiconducting purity.

Metal Catalyst Impurity	<0.5 %
Amorphous Carbon Impurity	<1 %

3765 La Verendrye, Boisbriand, QC J7H 1R8, CANADA 866-650-0482 sales@nanointegris.com

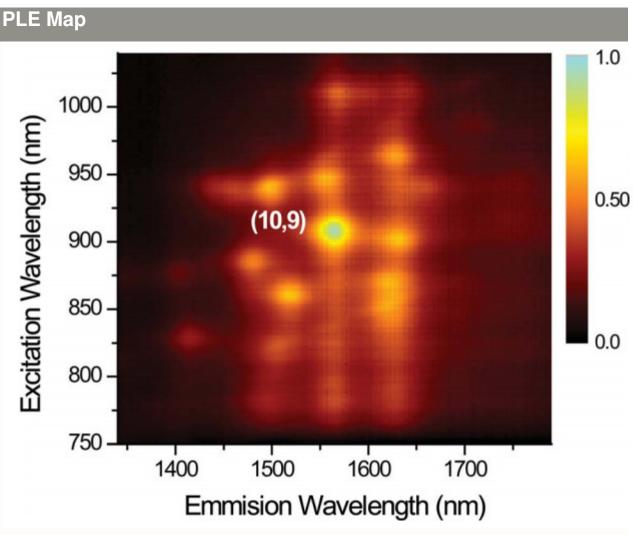


Image used by permission of P. Malenfant: Security and Disruptive Technologies Portfolio, National Research Council Canada.

A photoluminescence excitation (PLE) map for the IsoSol-S100 material shows well resolved ( $S_{22}$ , $S_{11}$ ) maxima, indicative of well separated nanotubes. UP to 19 (n,m) species contribute to the spectrum, with 8 or 9 having peak intensities higher than or close to 0.5. The (10,9) chirality peak with  $S_{11}$ =1570nm and  $S_{22}$ =910nm, proved to be the strongest.